



United States Department of Agriculture National Agricultural Statistics Service

November Crop Report

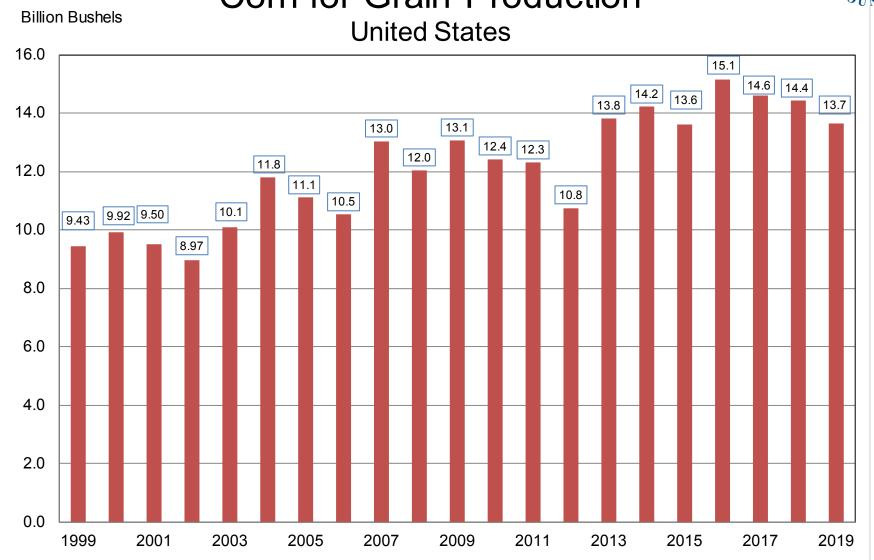
November 10 Crop Progress and Condition

Nick Streff USDA NASS





Corn for Grain Production

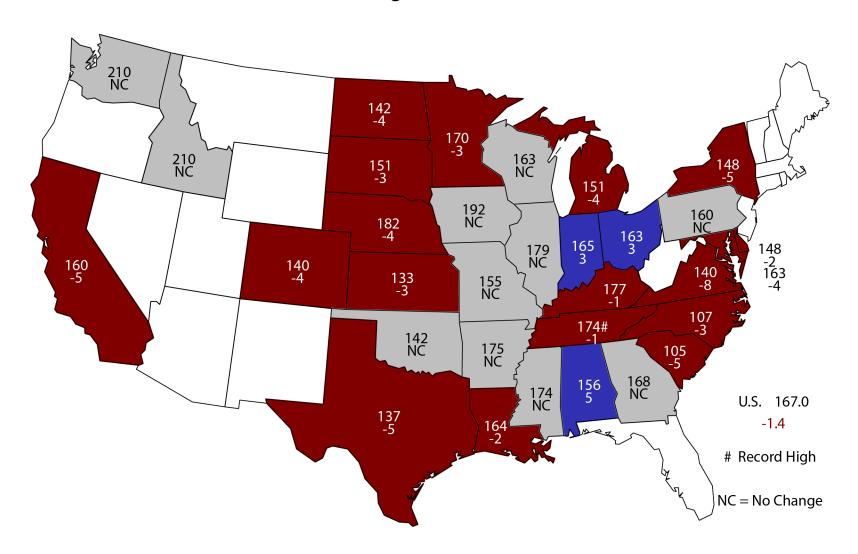








Bushels and Change From Previous Forecast





Corn Progress and Condition



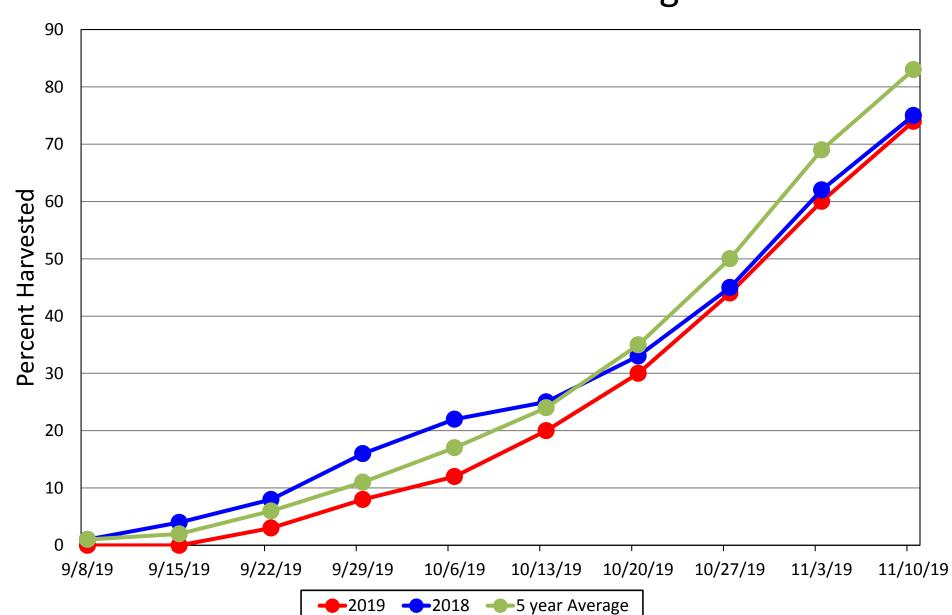
Corn Progress

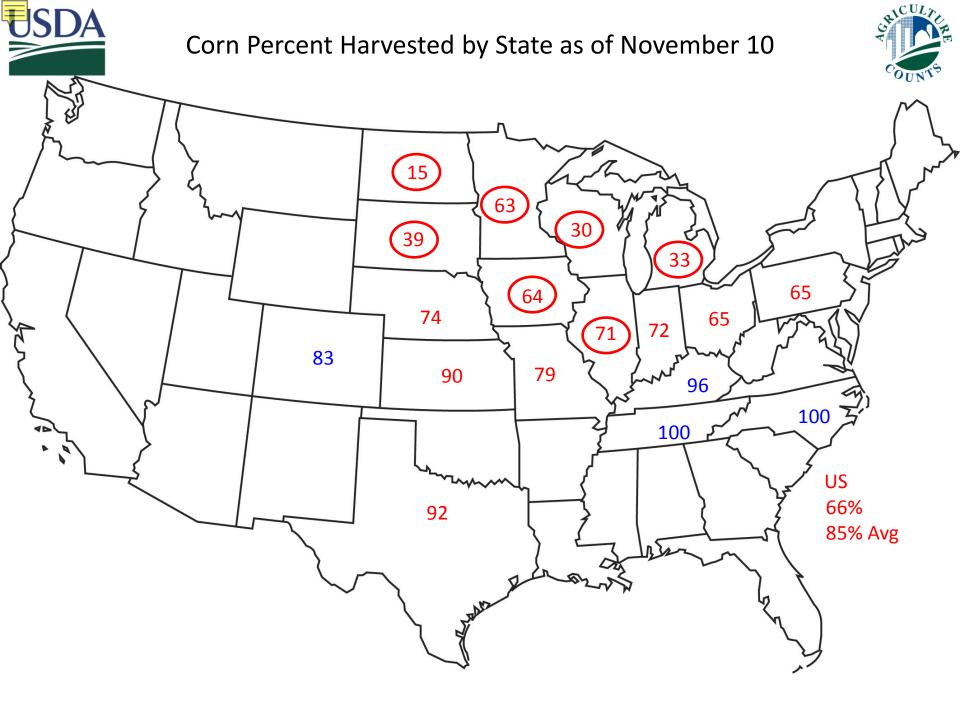
| | 11/10/2019 | Last Year | 5-Year Average |
|----------------|------------|-----------|----------------|
| Corn Harvested | 74% | 75% | 83% |





Nebraska Corn Harvest Progress

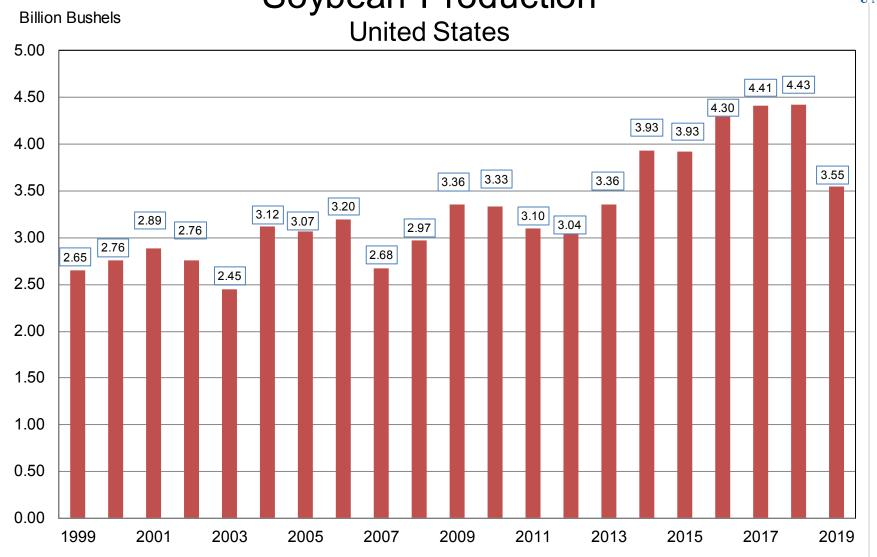




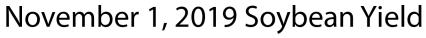




Soybean Production

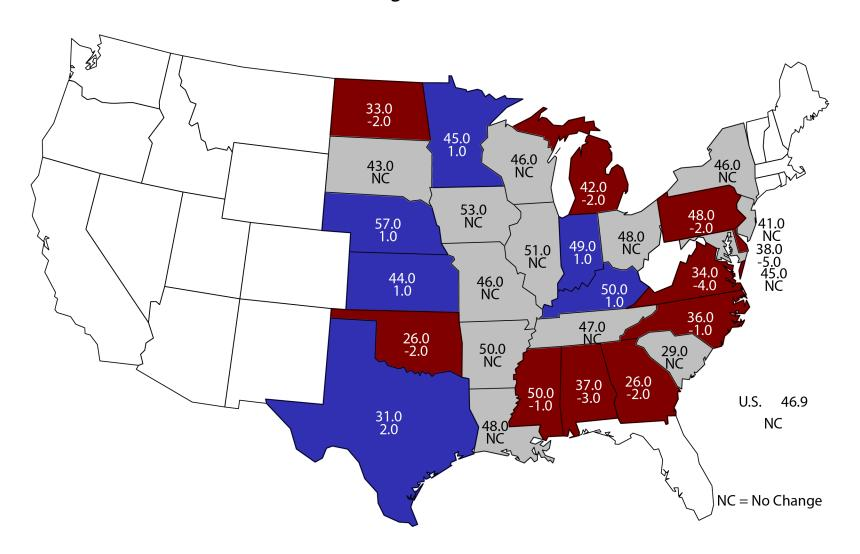








Bushels and Change From Previous Forecast





Soybean Progress and Condition



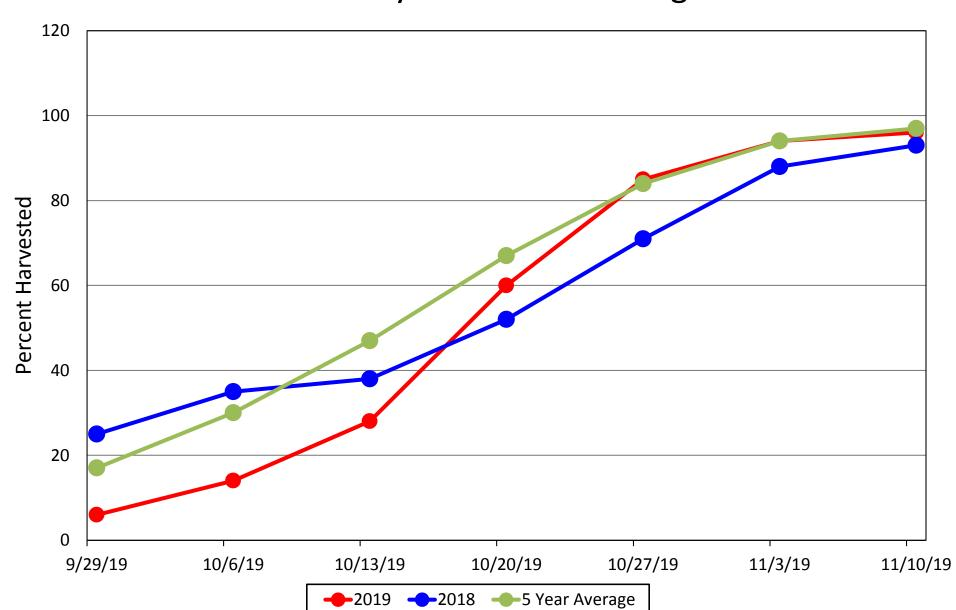
Soybean Progress

| | 11/10/2019 | Last Year | 5-Year Average |
|--------------------|------------|-----------|----------------|
| Soybeans Harvested | 96% | 93% | 97% |





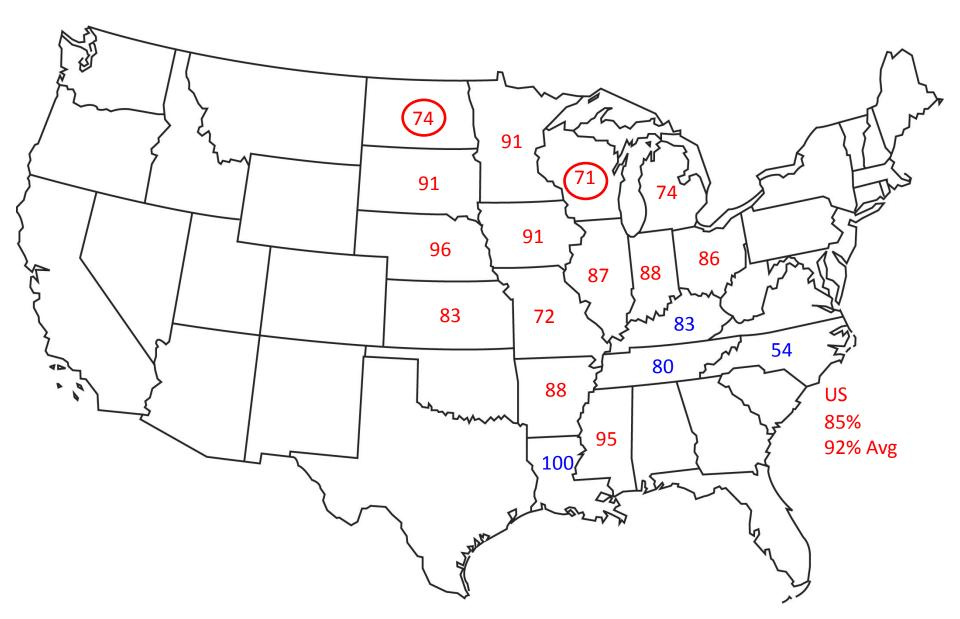
Nebraska Soybean Harvest Progress





Soybeans Harvested by State as of November 10







Winter Wheat Progress and Condition



Winter Wheat Progress

| | 11/03/2019 | Last Year | 5-Year Average |
|----------------------|------------|-----------|----------------|
| Winter Wheat Emerged | 97% | 92% | 95% |

Winter Wheat Condition 11/10/2019

| Very Poor | Poor | Fair | Good | Excellent |
|-----------|------|------|------|-----------|
| 2% | 8% | 27% | 50% | 13% |





November 10, 2019 Conditions

| | Very Poor | Poor | Fair | Good | Excellent |
|-------------------|-----------|------|------|------|-----------|
| Pasture and Range | 2% | 6% | 19% | 62% | 11% |

| | Very Short | Short | Adequate | Surplus |
|------------------|------------|-------|----------|---------|
| Topsoil Moisture | 2% | 10% | 87% | 1% |
| Subsoil Moisture | 1% | 10% | 87% | 2% |





October 2019 Crop Production

Nebraska

Alfalfa hay production, at 3.51 million tons, is down 4 percent from last year. Area for harvest, at 900,000 acres, is up 6 percent from a year ago. Yield of 3.9 tons per acre, is down 0.4 ton from 2018.

All other hay production, at 2.72 million tons, is down 18 percent from last year. Area for harvest, at 1.60 million acres, is down 14 percent from a year ago. Yield of 1.7 tons per acre, is down 0.1 ton from 2018.





Upcoming Events

| Release Date | Title |
|--------------|------------------------------|
| November 22 | Cattle On Feed |
| December 12 | Small Grain County Estimates |
| January 10 | Annual Crop Production |





United States Department of Agriculture National Agricultural Statistics Service

All Reports Available At

www.nass.usda.gov

For Questions

402-437-5541

800-582-6443