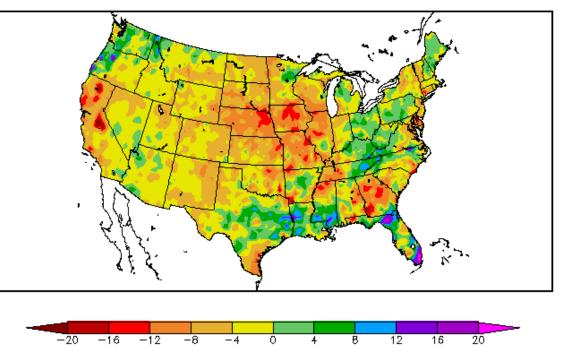
## Water Availability and Outlook Committee Report: Nebraska Conditions

Allen Dutcher Nebraska State Climatologist adutcher1@unl.edu 402-472-5206



## Annual Precipitation Departures Warm Season Crops

Departure from Normal Precipitation (in) 10/1/2011 - 9/30/2012

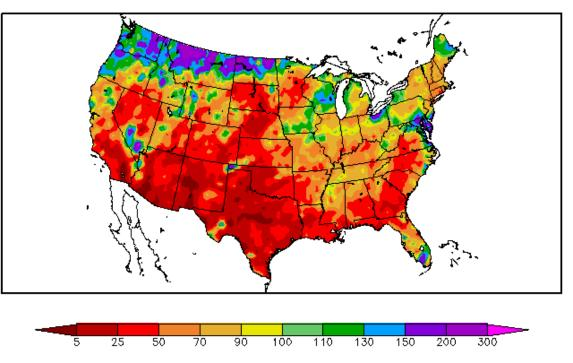


Generated 10/11/2012 at HPRCC using provisional data.

Regional Climate Centers

## Annual Precipitation Percentages Warm Season Crops

Percent of Normal Precipitation (%) 10/1/2012 - 11/27/2012

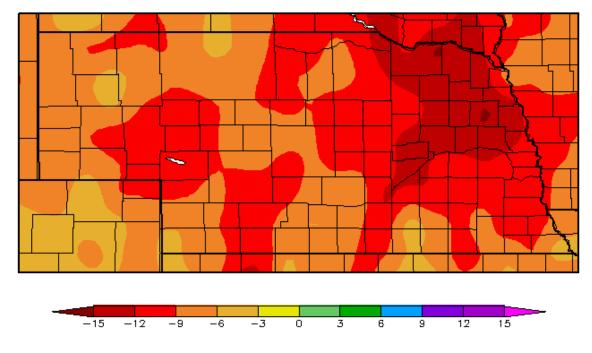


Generated 11/28/2012 at HPRCC using provisional data.

Regional Climate Centers

## Annual Precipitation Departure Warm Season Crops

Departure from Normal Precipitation (in) 10/1/2011 - 9/30/2012



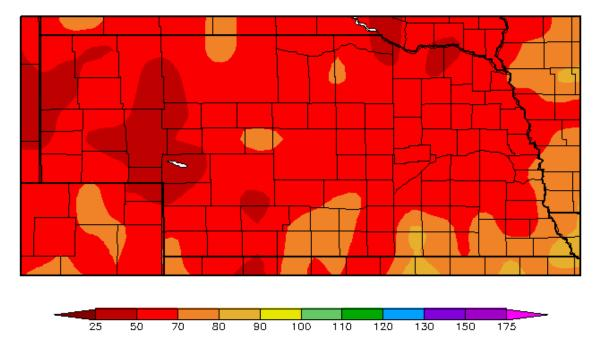
Generated 10/11/2012 at HPRCC using provisional data.

Regional Climate Centers

NI.

Percent of Normal Annual Precipitation Warm Season Crops

Percent of Normal Precipitation (%) 10/1/2011 - 9/30/2012



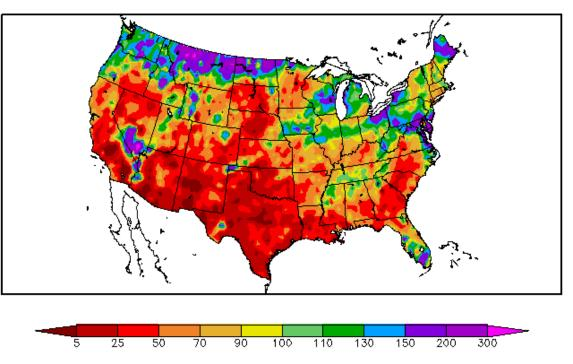
Generated 10/11/2012 at HPRCC using provisional data.

Regional Climate Centers

**I**II.

## 2013 Warm Season Percent of Normal Precipitation

Percent of Normal Precipitation (%) 10/1/2012 - 11/11/2012

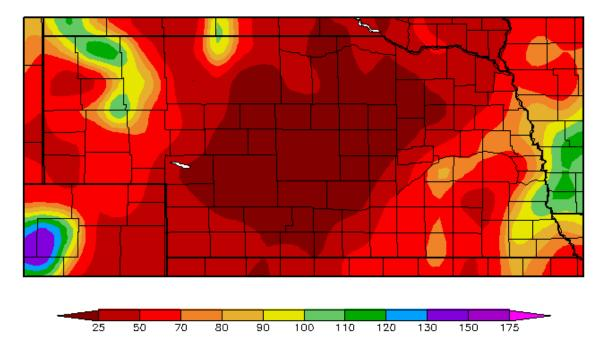


Generated 11/12/2012 at HPRCC using provisional data.

Regional Climate Centers

## 2013 Warm Season Percent of Normal Precipitation

Percent of Normal Precipitation (%) 10/1/2012 - 11/27/2012

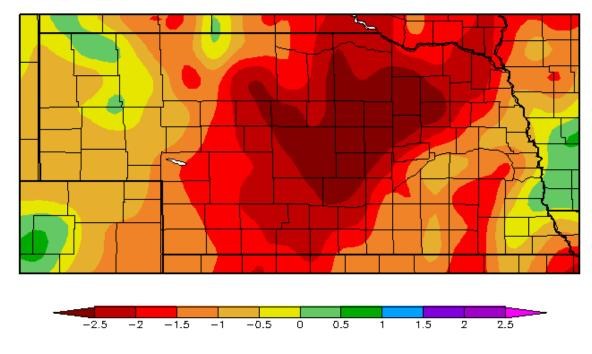


Generated 11/28/2012 at HPRCC using provisional data.

Regional Climate Centers

## 2013 Warm Season Precipitation Departures

Departure from Normal Precipitation (in) 10/1/2012 - 11/27/2012

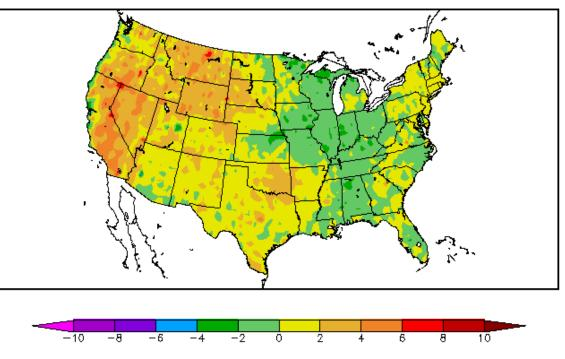


Generated 11/28/2012 at HPRCC using provisional data.

Regional Climate Centers

## September Temperature Trend

Departure from Normal Temperature (F) 9/1/2012 - 9/30/2012

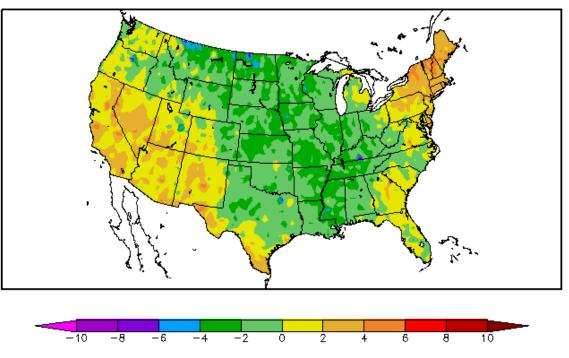


Generated 10/11/2012 at HPRCC using provisional data.

Regional Climate Centers

## **October Temperature Trend**

Departure from Normal Temperature (F) 10/1/2012 - 10/31/2012

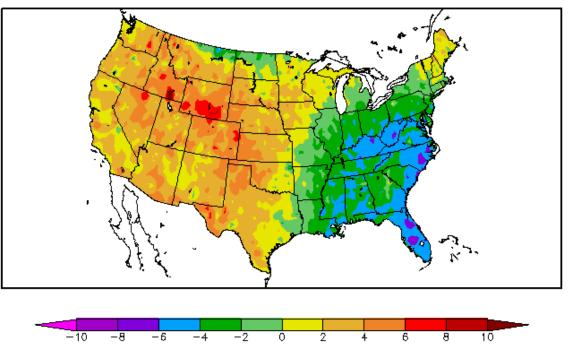


Generated 11/11/2012 at HPRCC using provisional data.

Regional Climate Centers

## 30 Day Temperature Trend

Departure from Normal Temperature (F) 10/29/2012 - 11/27/2012

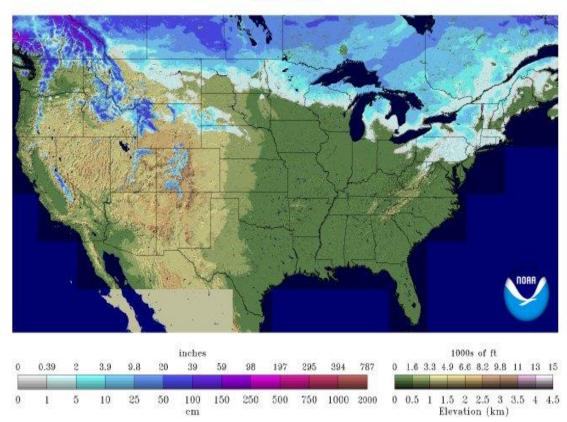


Generated 11/28/2012 at HPRCC using provisional data.

Regional Climate Centers

## **Current Snow Depth**

Snow Depth 2012-11-29 06

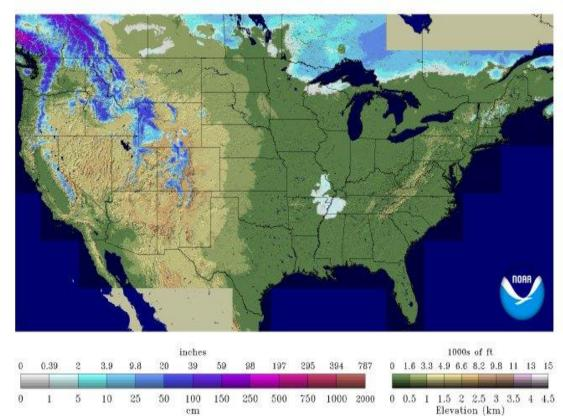


NATIONAL SNOW 20 ANALYSIS20

National Snor Analysi

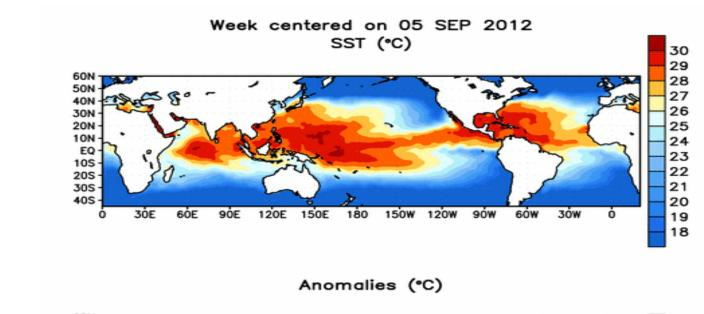
## Snow Depth One Year Ago

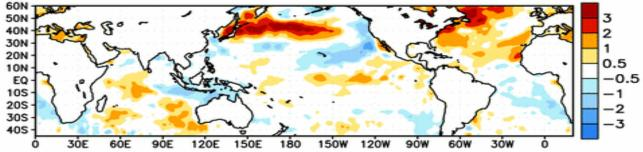
Snow Depth 2011-11-29 06



N

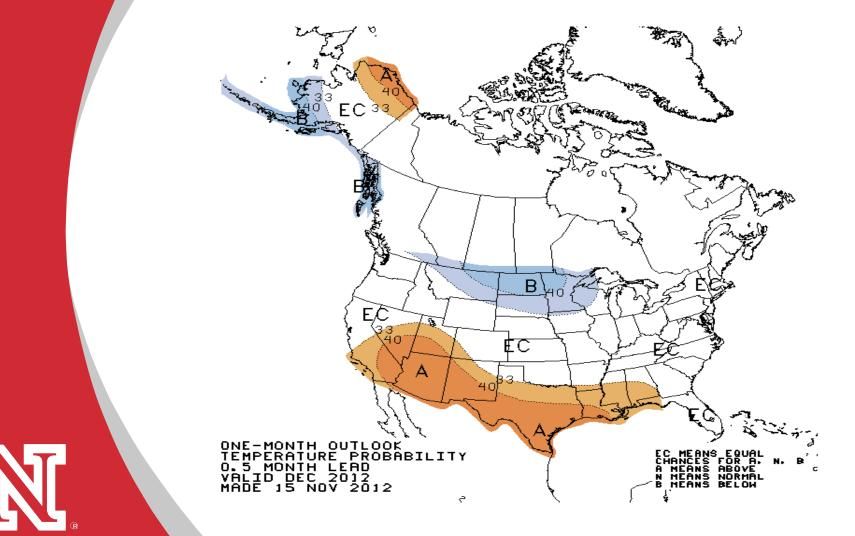
## Sea Surface Temperatures



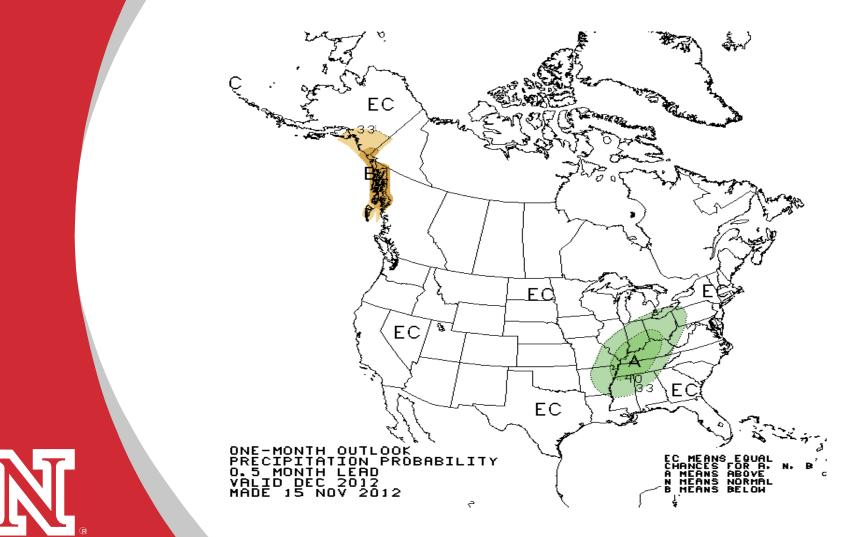


# N.

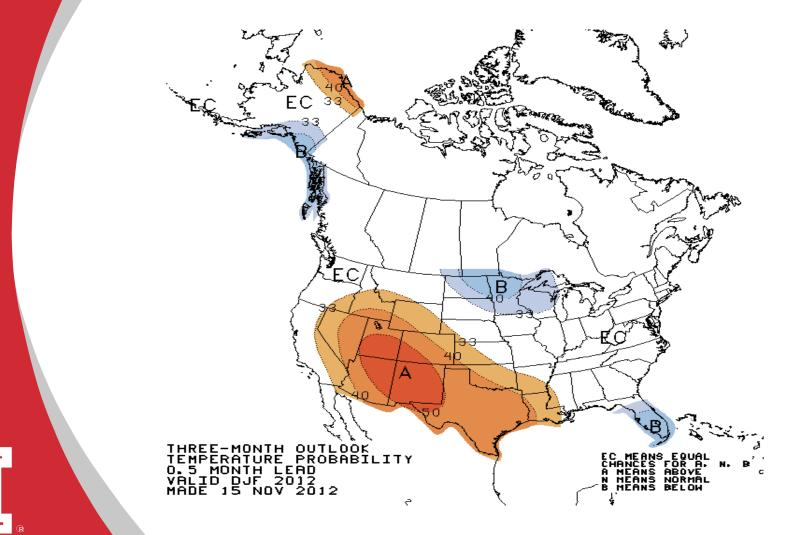
## December Temperature Outlook 2-week Lead



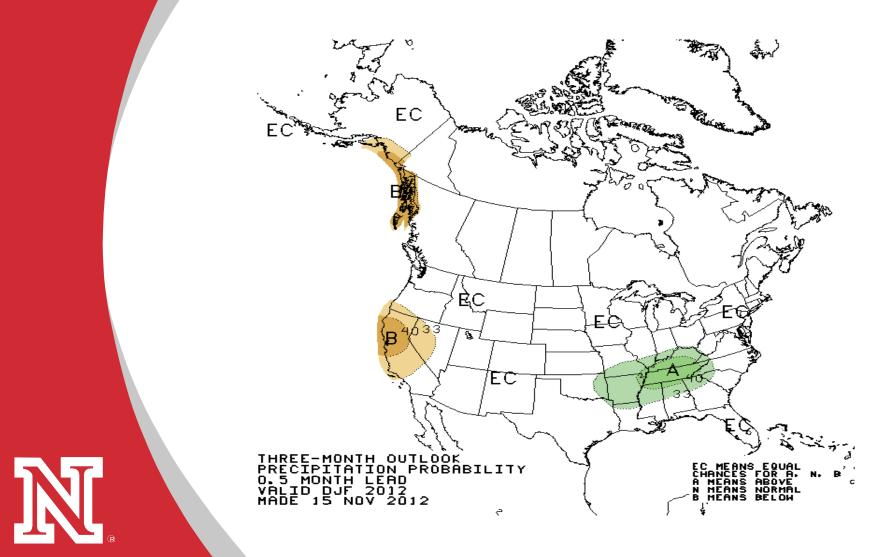
## December Precipitation Outlook 2-Week Lead



## December – February Temperature Outlook



## December – February Precipitation Outlook



## **Issues to Watch**

- Subsoil Recharge
- Wheat Condition
- Desiccation
- Temperatures
- Corn Stubble
- Wind Erosion
- Foundation Problems
- Trees and Windbreaks
- Reservoir Recharge
- Groundwater Tables
- Pumping Restrictions
- Drought: Hydrological vs Agricultural